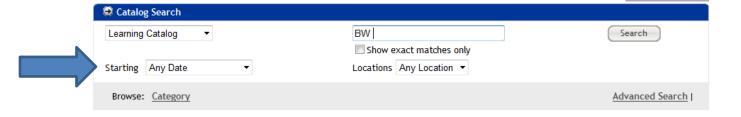
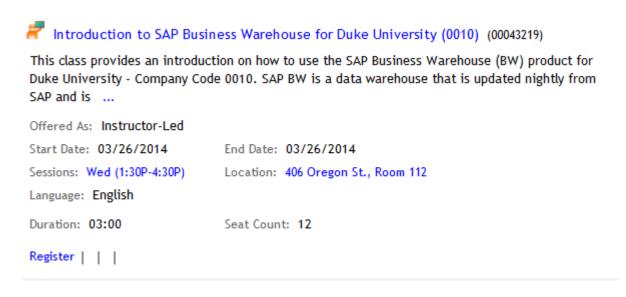
Registering for and Completing the Introduction to SAP Business Warehouse for Duke University (0010)

Training in the Duke LMS

- 1. Log into the Duke LMS (https://lms.duhs.duke.edu/Saba/Web/Cloud).
- 2. At the Duke LMS Home screen, in the Catalog Search field, type "BW".
- 3. Next, in the Starting field, click the drop down and select "Any Date".
- 4. Click Search.



5. Scroll through the results to find the **Introduction to SAP Business Warehouse for Duke University (0010)** course. Select the offering for the desired date.



6. Click Register.

7. At the **Confirmation** page, click the *Go to In-Progress Learning* link.

Registration Confirmation

Printer Friendly Version

Order Contact GWENDOLYN HALL-DIFABIO

Billed To DISBURSEMENT SERVICES TRAINING

Order Status Confirmed Order Number 00335116

Order Items

Title	Learners	Delivery Type	Status	Class Date	Session Template	Location	Facility	Actions
Introduction to SAP Business Warehouse for Duke University (0010)	GWENDOLYN HALL- DIFABIO	Instructor- Led	Confirmed	03/26/2014	Wed (1:30P- 4:30P)	406 Oregon St., Room 112		Notes



View Details

more

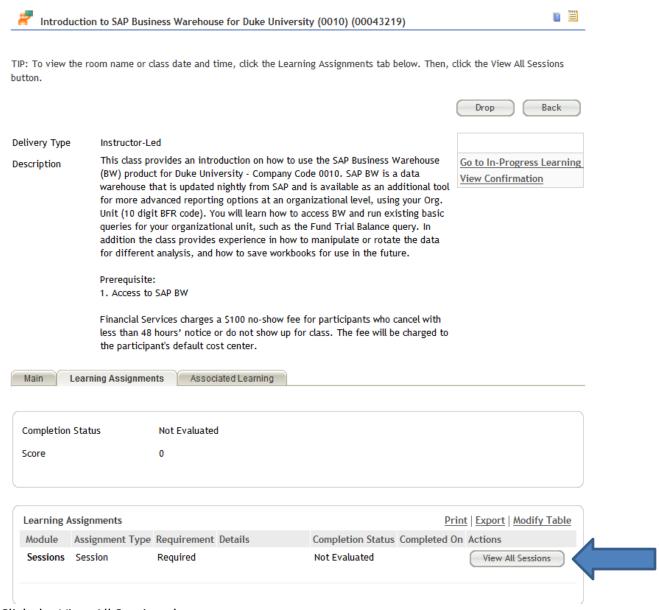
8. Click the View Details button.

Introduction to SAP Business Warehouse for Duke University (0010) (00043219) Session Information: 03/26/2014 - 03/26/2014 - Wed (1:30P-4:30P)(03:00 hours)

Location: 406 Oregon St., Room 112

Status: Confirmed (Registration Date: 01/06/2014)

9. Read the course description. Note the no show fee policy statement.



10. Click the View All Sessions button.



11. Note the start and end time and Instructor. Please note: in most instances sessions will be facilitated by one of the instructors listed along with functional area experts when appropriate.

