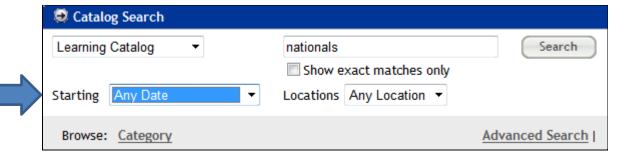
## Registering for and Completing the **Issuing Payments to Foreign Nationals and Foreign Companies** training in the Duke LMS

- 1. Log into the Duke LMS (https://lms.duks.duke.edu/Saba/Web/Cloud).
- 2. At the Duke LMS Home screen, in the Catalog Search field, type "nationals".
- 3. Next, in the Starting field, click the drop down and select "Any Date".
- 4. Click Search.

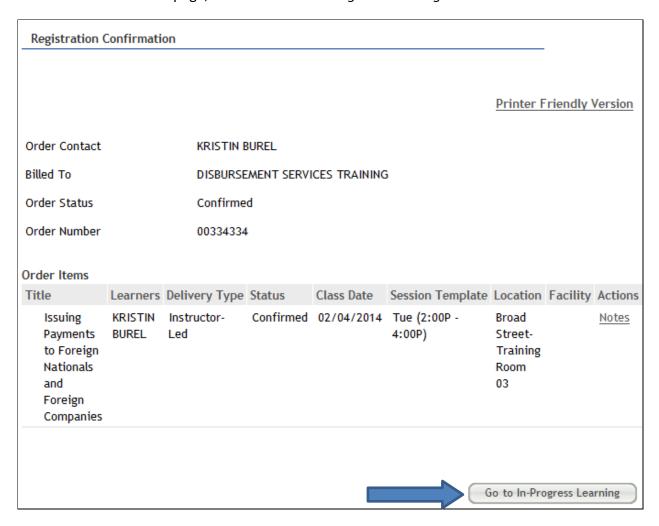


5. Scroll through the results to find the **Issuing Payments to Foreign Nationals and Foreign Companies** course. Select the offering for the desired date.



6. Click Register.

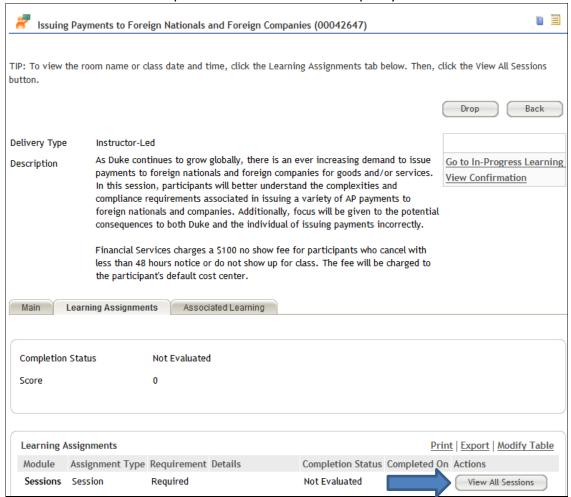
7. At the **Confirmation** page, click the *Go to In-Progress Learning* link.



8. Click the **View Details** button.



9. Read the course description. Note the no show fee policy statement.



10. Click the View All Sessions button.



11. Note the start and end time and Instructor. Please note: in most instances sessions will be facilitated by one of the instructors listed along with functional area experts when appropriate.